



Please take the time to carefully read and follow the Important Safety Instructions and use information

Important Safety Instructions 1. Keep these instructions for future

- reference
- 2. Heed all warnings on the product and in this instruction sheet.
- Follow all instructions.

thoroughly.

Owner's Guide.

speaker.

written permission.

8. For instructions on cleaning

the speaker, refer to the Bose®

This product is designed to be

used with the Bose® SoundLink®

Mini Bluetooth® speaker, Please

for complete details about the

refer to the Bose® SoundLink® Mini

Bluetooth® speaker Owners Guide

SoundLink® Mini Bluetooth® speaker

- Before cleaning the soft cover. remove it from the speaker.
- 5. Clean the soft cover only with a clean, slightly damp cloth,
- 6. Air-dry the soft cover. Do not use a source of heat to dry the soft cover.
- 7. Before placing the soft cover back on the speaker, be sure it has dried
 - 8. For instructions on cleaning the speaker, refer to the Bose®

This product is designed to be

©2013 Bose Corporation. No part of this work may be reproduced, modified. distributed, or otherwise used without written permission.

The Bluetooth® word mark is a registered trademark owned by Bluetooth SIG. trademark owned by Bluetooth SIG Inc. and any use of such mark by Bose Corporation is under license

Please take the time to carefully read and follow the Important Safety Instructions and use information

Important Safety Instructions

- 1. Keep these instructions for future reference.
- 2. Heed all warnings on the product and in this instruction sheet.
- 3. Follow all instructions.
- Before cleaning the soft cover. remove it from the speaker.
- Clean the soft cover only with a clean, slightly damp cloth,
- 6. Air-dry the soft cover. Do not use a source of heat to dry the soft cover.
- . Before placing the soft cover back on the speaker, be sure it has dried thoroughly.
- SoundLink® Mini Bluetooth® speaker Owner's Guide.

used with the Bose® SoundLink® Mini Bluetooth® speaker. Please refer to the Bose® SoundLink® Mini Bluetooth® speaker Owners Guide for complete details about the speaker.

©2013 Bose Corporation. No part of this work may be reproduced, modified distributed, or otherwise used without

The Bluetooth® word mark is a registered Inc. and any use of such mark by Bose Corporation is under license.

Korean

Please take the time to carefully read and follow the Important Safety Instructions and use information

Important Safety Instructions

- 1. Keep these instructions for future
- 2. Heed all warnings on the product and in this instruction sheet.
- 3. Follow all instructions.

reference.

- Before cleaning the soft cover. remove it from the speaker.
- 5. Clean the soft cover only with a clean, slightly damp cloth
- 6. Air-dry the soft cover. Do not use a source of heat to dry the soft cover.
- Before placing the soft cover back on the speaker, be sure it has dried thoroughly.
- 8. For instructions on cleaning the speaker, refer to the Bose® SoundLink® Mini Bluetooth® speaker Owner's Guide.

This product is designed to be used with the Bose® SoundLink® Mini Bluetooth® speaker. Please refer to the Bose® SoundLink® Mini Bluetooth® speaker Owners Guide for complete details about the speaker.

©2013 Bose Corporation. No part of this work may be reproduced, modified. distributed, or otherwise used without written permission.

The Bluetooth® word mark is a registered trademark owned by Bluetooth SIG. Inc. and any use of such mark by Bose Corporation is under license.

S. Chinese

Please take the time to carefully read and follow the Important Safety Instructions and use information.

Important Safety Instructions

- 1. Keep these instructions for future reference.
- 2. Heed all warnings on the product and in this instruction sheet.
- 3 Follow all instructions
- 4. Before cleaning the soft cover remove it from the speaker.
- 5. Clean the soft cover only with a clean, slightly damp cloth,
- 6. Air-dry the soft cover. Do not use a source of heat to dry the soft cover.
- 7. Before placing the soft cover back on the speaker, be sure it has dried thoroughly.
- 8. For instructions on cleaning the speaker, refer to the Bose® SoundLink® Mini Bluetooth® speaker Owner's Guide.

This product is designed to be used with the Bose® SoundLink® Mini Bluetooth® speaker, Please refer to the Bose® SoundLink® Mini Bluetooth® speaker Owners Guide for complete details about the speaker

©2013 Bose Corporation. No part of this work may be reproduced, modified distributed, or otherwise used without written permission

The Bluetooth® word mark is a registered trademark owned by Bluetooth SIG, Inc. and any use of such mark by Bose Corporation is under license.

T. Chinese

Please take the time to carefully read and follow the Important Safety Instructions and use information

Important Safety Instructions

- 1. Keep these instructions for future reference.
- 2. Heed all warnings on the product and in this instruction sheet.
- Follow all instructions.
- Before cleaning the soft cover. remove it from the speaker.
- 5. Clean the soft cover only with a clean, slightly damp cloth,
- 6. Air-dry the soft cover. Do not use a source of heat to dry the soft cover.
- . Before placing the soft cover back on the speaker, be sure it has dried thoroughly.
- 8. For instructions on cleaning the speaker, refer to the Bose® SoundLink® Mini Bluetooth® speaker Owner's Guide

This product is designed to be used with the Bose® SoundLink® Mini Bluetooth® speaker. Please refer to the Bose® SoundLink® Mini Bluetooth® speaker Owners Guide for complete details about the speaker

©2013 Bose Corporation. No part of this work may be reproduced, modified distributed, or otherwise used without written permission

The Bluetooth® word mark is a registered trademark owned by Bluetooth SIG. Inc. and any use of such mark by Bose Corporation is under license.

Japanese

Please take the time to carefully read and follow the Important Safety Instructions and use information

Important Safety Instructions

- . Keep these instructions for future reference.
- 2. Heed all warnings on the product and in this instruction sheet.
- 3. Follow all instructions.
- Before cleaning the soft cover. remove it from the speaker.
- 5. Clean the soft cover only with a clean, slightly damp cloth.
- 6. Air-dry the soft cover. Do not use a source of heat to dry the soft cover.
- 7. Before placing the soft cover back on the speaker, be sure it has dried thoroughly.
- 8. For instructions on cleaning the speaker, refer to the Bose® SoundLink® Mini Bluetooth® speaker Owner's Guide.

This product is designed to be used with the Bose® SoundLink® Mini Bluetooth® speaker. Please refer to the Bose® SoundLink® Mini Bluetooth® speaker Owners Guide for complete details about the speaker.

©2013 Bose Corporation. No part of this work may be reproduced, modified. distributed, or otherwise used without written permission.

The Bluetooth® word mark is a registered trademark owned by Bluetooth SIG. Inc. and any use of such mark by Bose Corporation is under license

Arabic

carefully read and follow the Important Safety Instructions and use information

- 1. Keep these instructions for future reference.
- in this instruction sheet
- remove it from the speaker.

- 7. Before placing the soft cover back
- the speaker, refer to the Bose® Owner's Guide.

This product is designed to be used with the Bose® SoundLink® Mini Bluetooth® speaker. Please refer to the Bose® SoundLink® Mini Bluetooth® speaker Owners Guide for complete details about the speaker.

written permission

United States

Australia

India

Ireland

Portugal.

Spain ..

Sweden...

Taiwan .

Switzerland

Please take the time to

- 2. Heed all warnings on the product and
- Before cleaning the soft cover.
- 5. Clean the soft cover only with a
- 6. Air-dry the soft cover. Do not use a

distributed, or otherwise used without

- 3. Follow all instructions.
- clean, slightly damp cloth,
- source of heat to dry the soft cover. on the speaker, be sure it has dried
- 8. For instructions on cleaning SoundLink® Mini Bluetooth® speaker

©2013 Bose Corporation. No part of this work may be reproduced, modified.

The Bluetooth® word mark is a registered trademark owned by Bluetooth SIG Inc. and any use of such mark by Bose Corporation is under license.

Important Safety Instructions

- thoroughly.

1-800-901-0472 .1800 061 046

Austria 01 60404340 Belgium. ..012-259960 Canada. 1-800-465-2673 China .400 880 2266 04343 7777 Denmark Europe. Other..... ..+31(0) 299390111 Finland ..010 778 6900

France

Germany

Greece.....

Hona Kona....

Italy.....

Latin Markets, Other.....

Mexico

Norway

The Netherlands

United Arab Emirates.

United Kingdom.....

New Zealand

.01 30 61 63 63

0800 2673444

..2106744575

.6040434 31

.852 2123 9000

.1800 102 2673

1-800-932-436

.06 60 292 292

..0570 080 021

.508 614 6000

.0800 501 511

.229419248

.917482960

.061 9757733

.+47 62 82 75 00

..+46 774 - 450 450

..886 2 2514 7977

+97148861300 .0800 081 3569

. +52 (55) 52 02 35 45

Bose[®]

SOUND LINK® MINI **B**LUETOOTH®

SPEAKER

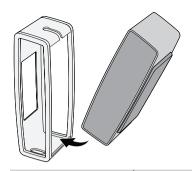
SOFT COVER



©2013 Bose Corporation. The Mountain. Framingham, MA 01701-9168 USA AM372978 Rev. 00

http://global.Bose.com

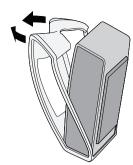
U.S. only: http://Owners.Bose.com

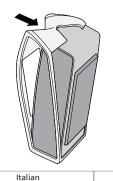


















English

Please take the time to carefully read and follow the Important Safety Instructions and use information.

Important Safety Instructions

- 1. Keep these instructions for future reference
- 2. Heed all warnings on the product and in this instruction sheet.
- Follow all instructions.
- 4. Before cleaning the soft cover, remove it from the speaker.

7. Before placing the soft cover back

the speaker, refer to the Bose®

This product is designed to be

for complete details about the

©2013 Bose Corporation. No part of

this work may be reproduced, modified,

distributed, or otherwise used without

used with the Bose® SoundLink® Mini Bluetooth® speaker, Please

refer to the Bose® SoundLink® Mini

Bluetooth® speaker Owners Guide

SoundLink® Mini Bluetooth® speaker

8. For instructions on cleaning

thoroughly.

Owner's Guide.

speaker.

written permission.

- 5. Clean the soft cover only with a clean, slightly damp cloth,
- 6. Air-dry the soft cover. Do not use a 6. Air-dry the soft cover. Do not use a source of heat to dry the soft cover.
- . Before placing the soft cover back on the speaker, be sure it has dried on the speaker, be sure it has dried
 - 8. For instructions on cleaning the speaker, refer to the Bose® SoundLink® Mini Bluetooth® speaker Owner's Guide.

This product is designed to be used with the Bose® SoundLink® Mini Bluetooth® speaker. Please refer to the Bose® SoundLink® Mini Bluetooth® speaker Owners Guide for complete details about the speaker

this work may be reproduced, modified distributed, or otherwise used without written permission.

The Bluetooth® word mark is a registered The Bluetooth® word mark is a registered trademark owned by Bluetooth SIG, trademark owned by Bluetooth SIG. Inc. and any use of such mark by Bose Inc. and any use of such mark by Bose Corporation is under license. Corporation is under license.

Danish

Please take the time to carefully read and follow the Important Safety Instructions and use information.

Important Safety Instructions

- 1. Keep these instructions for future reference.
- 2. Heed all warnings on the product and in this instruction sheet.
- 3. Follow all instructions.
- 4. Before cleaning the soft cover, remove it from the speaker.
- 5. Clean the soft cover only with a clean, slightly damp cloth,
- source of heat to dry the soft cover.
- thoroughly.
 - 8. For instructions on cleaning Owner's Guide.

speaker

©2013 Bose Corporation. No part of written permission.

trademark owned by Bluetooth SIG,

German

Please take the time to carefully read and follow the Important Safety Instructions and use information

Important Safety Instructions

- 1. Keep these instructions for future reference.
- 2. Heed all warnings on the product and in this instruction sheet.
- 3. Follow all instructions.
- 4. Before cleaning the soft cover, remove it from the speaker.
- 5. Clean the soft cover only with a clean, slightly damp cloth,
- 6. Air-dry the soft cover. Do not use a source of heat to dry the soft cover.
- Before placing the soft cover back on the speaker, be sure it has dried thoroughly.
- the speaker, refer to the Bose® SoundLink® Mini Bluetooth® speaker

This product is designed to be used with the Bose® SoundLink® Mini Bluetooth® speaker. Please refer to the Bose® SoundLink® Mini Bluetooth® speaker Owners Guide for complete details about the

©2013 Bose Corporation. No part of this work may be reproduced, modified, distributed, or otherwise used without

The Bluetooth® word mark is a registered Inc. and any use of such mark by Bose Corporation is under license.

Spanish

Please take the time to carefully read and follow the Important Safety Instructions and use information.

Important Safety Instructions

- 1. Keep these instructions for future reference.
- 2. Heed all warnings on the product and in this instruction sheet.
- 3. Follow all instructions.
- 4. Before cleaning the soft cover, remove it from the speaker.
- 5. Clean the soft cover only with a clean, slightly damp cloth,
- 6. Air-dry the soft cover. Do not use a source of heat to dry the soft cover.
- 7. Before placing the soft cover back on the speaker, be sure it has dried thoroughly.
- 8. For instructions on cleaning the speaker, refer to the Bose® SoundLink® Mini Bluetooth® speaker Owner's Guide.

written permission

trademark owned by Bluetooth SIG,

Corporation is under license.

Inc. and any use of such mark by Bose

This product is designed to be This product is designed to be used with the Bose® SoundLink® used with the Bose® SoundLink® Mini Bluetooth® speaker, Please Mini Bluetooth® speaker. Please refer to the Bose® SoundLink® Mini refer to the Bose® SoundLink® Mini Bluetooth® speaker Owners Guide Bluetooth® speaker Owners Guide for complete details about the for complete details about the speaker speaker

©2013 Bose Corporation. No part of ©2013 Bose Corporation. No part of this work may be reproduced, modified, this work may be reproduced, modified distributed, or otherwise used without distributed, or otherwise used without written permission. The Bluetooth® word mark is a registered

The Bluetooth® word mark is a registered trademark owned by Bluetooth SIG, Inc. and any use of such mark by Bose Corporation is under license.

French

Please take the time to carefully read and follow the Important Safety Instructions and use information.

Important Safety Instructions

- 1. Keep these instructions for future reference.
- 2. Heed all warnings on the product and in this instruction sheet.
- Follow all instructions.
- 4. Before cleaning the soft cover, remove it from the speaker.
- 5. Clean the soft cover only with a clean, slightly damp cloth,
- 6. Air-dry the soft cover. Do not use a source of heat to dry the soft cover.
- 7. Before placing the soft cover back on the speaker, be sure it has dried thoroughly.
- 8. For instructions on cleaning 8. For instructions on cleaning the speaker, refer to the Bose® the speaker, refer to the Bose® SoundLink® Mini Bluetooth® speaker SoundLink® Mini Bluetooth® speaker Owner's Guide. Owner's Guide.

This product is designed to be used with the Bose® SoundLink® Mini Bluetooth® speaker. Please refer to the Bose® SoundLink® Mini Bluetooth® speaker Owners Guide for complete details about the speaker

Please take the time to

and use information.

reference.

thoroughly.

carefully read and follow the

Important Safety Instructions

Important Safety Instructions

in this instruction sheet

4. Before cleaning the soft cover,

remove it from the speaker.

5. Clean the soft cover only with a

6. Air-dry the soft cover. Do not use a

source of heat to dry the soft cover.

on the speaker, be sure it has dried

. Before placing the soft cover back

clean, slightly damp cloth,

3. Follow all instructions.

1. Keep these instructions for future

2. Heed all warnings on the product and

©2013 Bose Corporation. No part of this work may be reproduced, modified, distributed, or otherwise used without written permission.

The Bluetooth® word mark is a registered trademark owned by Bluetooth SIG, Inc. and any use of such mark by Bose Corporation is under license

Hungarian

Please take the time to carefully read and follow the Important Safety Instructions and use information.

Important Safety Instructions

- 1. Keep these instructions for future reference.
- 2. Heed all warnings on the product and in this instruction sheet
- Follow all instructions.
- 4. Before cleaning the soft cover, remove it from the speaker.
- 5. Clean the soft cover only with a clean, slightly damp cloth,
- 6. Air-dry the soft cover. Do not use a source of heat to dry the soft cover.
- 7. Before placing the soft cover back on the speaker, be sure it has dried thoroughly.
- 8. For instructions on cleaning the speaker, refer to the Bose® SoundLink® Mini Bluetooth® speaker Owner's Guide.

This product is designed to be used with the Bose® SoundLink® Mini Bluetooth® speaker. Please refer to the Bose® SoundLink® Mini Bluetooth® speaker Owners Guide for complete details about the speaker

©2013 Bose Corporation. No part of this work may be reproduced, modified, distributed, or otherwise used without written permission.

The Bluetooth® word mark is a registered trademark owned by Bluetooth SIG, Inc. and any use of such mark by Bose Corporation is under license.

Nederland

Please take the time to carefully read and follow the Important Safety Instructions and use information.

Important Safety Instructions

- 1. Keep these instructions for future reference.
- 2. Heed all warnings on the product and 2. Heed all warnings on the product and in this instruction sheet. in this instruction sheet.
- Follow all instructions.
- 4. Before cleaning the soft cover, 4. Before cleaning the soft cover, remove it from the speaker.
- 5. Clean the soft cover only with a 5. Clean the soft cover only with a clean, slightly damp cloth clean, slightly damp cloth, 6. Air-dry the soft cover. Do not use a
- 6. Air-dry the soft cover. Do not use a source of heat to dry the soft cover.
- '. Before placing the soft cover back on the speaker, be sure it has dried thoroughly.
- 8. For instructions on cleaning the speaker, refer to the Bose® SoundLink® Mini Bluetooth® speaker Owner's Guide.

This product is designed to be used with the Bose® SoundLink® Mini Bluetooth® speaker. Please refer to the Bose® SoundLink® Mini Bluetooth® speaker Owners Guide for complete details about the speaker

©2013 Bose Corporation. No part of this work may be reproduced, modified distributed, or otherwise used without written permission.

The Bluetooth® word mark is a registered trademark owned by Bluetooth SIG, Inc. and any use of such mark by Bose Corporation is under license.

Polish

reference.

thoroughly.

Owner's Guide.

sneaker

written permission.

3. Follow all instructions

remove it from the speaker.

source of heat to dry the soft cover.

Before placing the soft cover back

8. For instructions on cleaning

This product is designed to be

used with the Bose® SoundLink®

Mini Bluetooth® speaker. Please

for complete details about the

©2013 Bose Corporation. No part of

this work may be reproduced, modified

distributed, or otherwise used without

The Bluetooth® word mark is a registered

Inc. and any use of such mark by Bose

trademark owned by Bluetooth SIG,

Corporation is under license.

refer to the Bose® SoundLink® Mini

Bluetooth® speaker Owners Guide

the speaker, refer to the Bose®

on the speaker, be sure it has dried

SoundLink® Mini Bluetooth® speaker

Please take the time to carefully read and follow the Important Safety Instructions and use information

Important Safety Instructions Important Safety Instructions

- Keep these instructions for future 1. Keep these instructions for future reference.
 - 2. Heed all warnings on the product and in this instruction sheet.

Portuguese

carefully read and follow the

Important Safety Instructions

Please take the time to

and use information.

- 3. Follow all instructions.
- 4. Before cleaning the soft cover, remove it from the speaker.
- 5. Clean the soft cover only with a clean, slightly damp cloth.
- 6. Air-dry the soft cover. Do not use a
- source of heat to dry the soft cover. 7. Before placing the soft cover back on the speaker, be sure it has dried thoroughly.
- 8. For instructions on cleaning the speaker, refer to the Bose® SoundLink® Mini Bluetooth® speaker Owner's Guide.

This product is designed to be used with the Bose® SoundLink® Mini Bluetooth® speaker. Please refer to the Bose® SoundLink® Mini Bluetooth® speaker Owners Guide for complete details about the speaker

©2013 Bose Corporation. No part of this work may be reproduced, modified distributed, or otherwise used without written permission.

The Bluetooth® word mark is a registered trademark owned by Bluetooth SIG, Inc. and any use of such mark by Bose Corporation is under license.

Please take the time to carefully read and follow the Important Safety Instructions and use information.

Finnish

Important Safety Instructions

- Keep these instructions for future reference.
- 2. Heed all warnings on the product and in this instruction sheet.
- Follow all instructions.
- 4. Before cleaning the soft cover, remove it from the speaker.
- 5. Clean the soft cover only with a clean, slightly damp cloth
- 6. Air-dry the soft cover. Do not use a source of heat to dry the soft cover.
- 7. Before placing the soft cover back on the speaker, be sure it has dried thoroughly.
- 8. For instructions on cleaning the speaker, refer to the Bose® SoundLink® Mini Bluetooth® speaker Owner's Guide.

This product is designed to be used with the Bose® SoundLink® Mini Bluetooth® speaker. Please refer to the Bose® SoundLink® Mini Bluetooth® speaker Owners Guide for complete details about the sneaker

©2013 Bose Corporation. No part of this work may be reproduced, modified distributed, or otherwise used without written permission.

The Bluetooth® word mark is a registered trademark owned by Bluetooth SIG, Inc. and any use of such mark by Bose Corporation is under license.